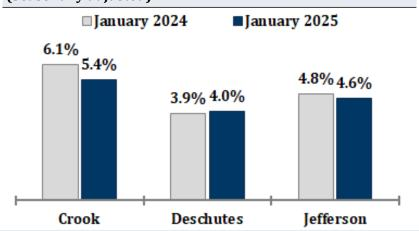


## Central Oregon Economic Indicators



### **January 2025 Data**

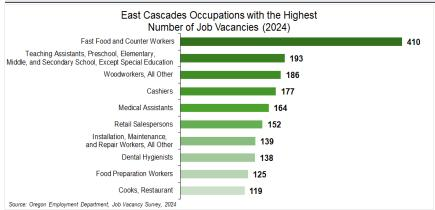
# **Local Area Unemployment Rates** (Seasonally adjusted)



#### **Graph of the Month (East Cascades)**

### Occupations with the Highest Number of Job Vacancies

Source: Oregon Employment Department, Job Vacancy Survey 2024



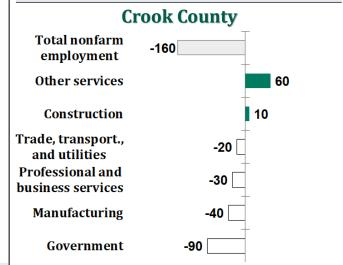
In the East Cascades, there were a reported 5,941 job vacancies at any given time in 2024. The number of vacancies has declined for a third year in a row, and is in line with pre-pandemic trends in the East Cascades.

The industries representing the most vacancies are health care and social assistance, leisure and hospitality, and manufacturing. Over half (73%) of vacancies required no education beyond high school, however, the average hourly wage increased with higher education requirements. Half (53%) of the vacancies required previous experience. The average wage for all vacancies in the East Cascades was \$22.68.

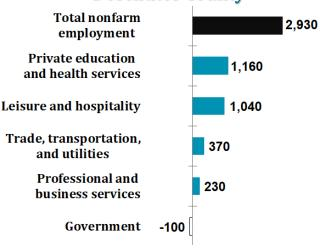
To learn more about regional and statewide job vacancies, you can visit our Job Vacancy Survey section of the publication page of <a href="QualityInfo.org">QualityInfo.org</a>, or read this <a href="article on Oregon job vacancies.">article on Oregon job vacancies.</a>

## Select Industry Gains and Losses

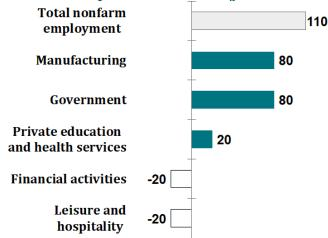
(Over-the-year net employment change)



#### **Deschutes County**



#### **Jefferson County**



Want to join the distribution list? **Contact: Andrew Grimoldby, Andrew.J.Grimoldby@employ.oregon.gov**